REFR(0)**P**(65 MICROFOCUS MONOBLOCK®

SPELLMAN HIGH VOLTAGE ELECTRONICS CORPORATION



Spellman's µXRB130P65 microfocus Monoblock® X-Ray sources are designed for high resolution imaging applications powering its internal microfocus X-Ray tube up to 130kV @ 65W. Features like 24Vdc input voltage, small package size and standard RS-232 digital interface simplify integrating the µXRB130P65 into your X-Ray system. The small, round focal spot size, optimized over the range of operating voltage, and high magnification, combined with stable high intensity output provides distortion free, superior quality 2D and 3D images.

TYPICAL APPLICATIONS

Industrial X-Ray:

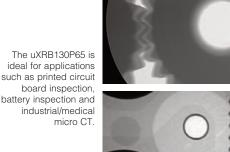
Circuit board and electronic component inspection High resolution Non Destructive Testing of metal and plastic parts Micro CT for Industrial applications Battery inspection


Medical X-Ray:

Micro CT for life sciences applications

OPTIONS

- WB Wide Beam
- ET Extended Tube (wide beam only)
- LW Light Weight





Photos provided byThermoFisher Scientific

- Integrated X-Ray Tube and Control Electronics in One Compact Assembly
- Standard RS-232 Digital Interface Offers Access to Diagnostics and Operating Logs
- Standard Windows Test GUI
- 7 Micron Focal Spot for Narrow Beam
- 8 Micron Focal Spot for Wide Beam
- 10mm/14mm Spot to Window Spacing Provides High Geometric Magnification

SPECIFICATIONS

Narrow Beam Benefits (Standard):

The small round spot is optimized over the range of kV and power to provide distortion free images. Operated at 4 watts yields a 6 micron spot for high resolution imaging. The 14mm spot to window spacing offers high geometric magnification.

Narrow Beam X-Ray Characteristics (Standard):

Spot Ellipticity:	±20% @ 16 watts, 130kV (either axis referred to average)
Beam Geometry:	$\geq 53^\circ,$ round beam, uniform beam profile in any direction
Spot to Window Spacing:	14mm ±0.5mm
Window Diameter (uncollimated):	
Window Material and Thickness: Target Material:	Beryllium, 0.25mm Tungsten

Wide Beam Benefits (WB Option):

The 115 degree round beam is well suited for automated inspection where a large field of view is required for maximum throughput or off angled views. The 10mm spot to window spacing provides superior high geometric magnification.

Wide Beam X-Ray Characteristics (WB Option):

Spot Ellipticity:	±20% @ 16 watts, 130kV (either axis referred to average)
Cone of	
Illumination :	115°, round beam, uniform beam profile in any direction
Spot to Window	
Spacing:	10mm ±0.5mm
Window Diamete (uncollimated):	r ≈38mm
Window Material	
and Thickness:	Beryllium, 0.51mm
Target Material:	Tungsten
X-Ray Leakage:	Behind X-Ray tube is ${\leq}0.5mR/hr$ at 2.55cm
Input Voltage: +24-27Vdc	

Input Current: <6 amps



Corporate Headquarters Hauppauge, New York USA +1-631-630-3000 FAX: +1-631-435-1620 e-mail: sales@spellmanhv.com

www.spellmanhv.com 128149-001 REV. B Spellman High Voltage is an ISO 9001 and ISO 14001 registered company Copyright © 2020 Spellman High Voltage Electronics Corp.

Anode Supply:

Output Voltage:

20kV to 130kV (referenced to Cathode Gun Supply) Output Current:

up to 0.5mA, from 20kV to 130kV

Environmental:

Operating Temperature: 0°C to +32°C Storage Temperature: -20°C to +70°C

Humidity:

0 to 95%, non-condensing

Altitude:

Up to 5,000 feet (1524 meters)

Cooling:

Internal fan is incorporated. Adequate air circulation around unit must be provided.

Digital Interface:

RS-232

Mechanical:

See drawings

Weight: Standard: 30lbs. (13.60kg) Standard/Extended Tube: 34lbs. (15.40kg) Light Weight (LW option): 23lbs. (10.43kg) Light Weight/Extended Tube: 27lbs. (12.24kg)

Regulatory Approvals:

Compliant to EEC EMC Directive. Compliant to EEC Low Voltage Directive.

Grapical User Interface



Spellman provides an example of a Graphical User Interface (GUI) for the convenience of the user but most customers implement their own software.

<Main System Screen



J1 INPUT/OUTPUT-16 PIN AMP #206036-1 CONNECTOR

PIN	SIGNAL	PARAMETERS	
1	Chamber Interlock Out	To close Chamber Interlock connect pin 1 to pin 2, R<2 Ω	
2	Chamber Interlock In	To close Chamber Interlock connect pin 2 to pin 1, R<2 Ω	
3	X-Ray ON Lamp Out	120Vac @ 3A/250Vac @ 1.5A rated contacts. Close at X-Ray ON	
4	X-Ray ON Lamp In	120Vac @ 3A/250Vac @ 1.5A rated contacts. Close at X-Ray ON	
5	N/C	N/C	
6	Prime Power Interlock Out	To close Power Interlock connect pin 6, 7 to pin 8, 10, $R < 2\Omega$	
7	Prime Power Interlock Out	To close Power Interlock connect pin 6, 7 to pin , $R{<}2\Omega$	
8	Prime Power Interlock In	To close Power Interlock connect pin 8, 10 to pin 6, 7, R<2Ω	
9	N/C	N/C	
10	Prime Power Interlock In	To close Power Interlock connect pin 8, 10 to pin 6, 7, $R<2\Omega$	
11	+24Vdc Input (+)	+24Vdc Input (+)	
12	+24Vdc Input (+)	+24Vdc Input (+)	
13	+24Vdc Return (-)	+24Vdc Return (-)	
14	+24Vdc Return (-)	+24Vdc Return (-)	
15	X-Ray On Indicator Out	24Vdc @ 3A rated contacts. Close at X-Ray On	
16	X-Ray On Indicator In	24Vdc @ 3A rated contacts. Close at X-Ray On	

J2 RS-232 DIGITAL INTERFACE – 9 PIN AMP #788903-1 CONNECTOR

PIN	SIGNAL	NAME
1	DCD	Data Carrier Detect
2	RD	Received Data
3	TD	Transmitted Data
4	DTR	Data Terminal Ready
5	SGNO	Signal Ground
6	DSR	Data Set Ready
7	RTS	Request to send
8	CTS	Clear to Send
9	RI	Ring Indicator

SPOT TABLE

PARAMETER	NARROW BEAM	WIDE BEAM
Operating Voltage Range	45-130kV	50-130kV
Maximum Power	65W, 130kV	65W, 130kV
Maximum Beam Current	0.500mA	0.500mA
Spot Size 4 Watt	≤ 7µ, 45-130kV	≤ 8µ, 50-130kV
8 Watt	≤ 10µ, 45-130kV	≤ 14µ, 50-130kV
16 Watt	≤ 22µ, 45-130kV	≤ 24µ, 50-130kV
32 Watt	≤ 48µ, 70-130kV	≤ 48µ, 70-130kV
40 Watt	≤ 60µ, 80-130kV	≤ 60µ, 80-130kV
65 Watt	≤ 100µ, 130kV	≤ 100µ, 130kV

How to Order:

Standard (Narrow Beam)	PART NO.: µXRB130P65
Wide Beam Option	PART NO.: µXRB130P65WB
Wide Beam Option and Extension Tube	PART NO.: µXRB130P65WBET



Corporate Headquarters Hauppauge, New York USA +1-631-630-3000 FAX: +1-631-435-1620 e-mail: sales@spellmanhv.com

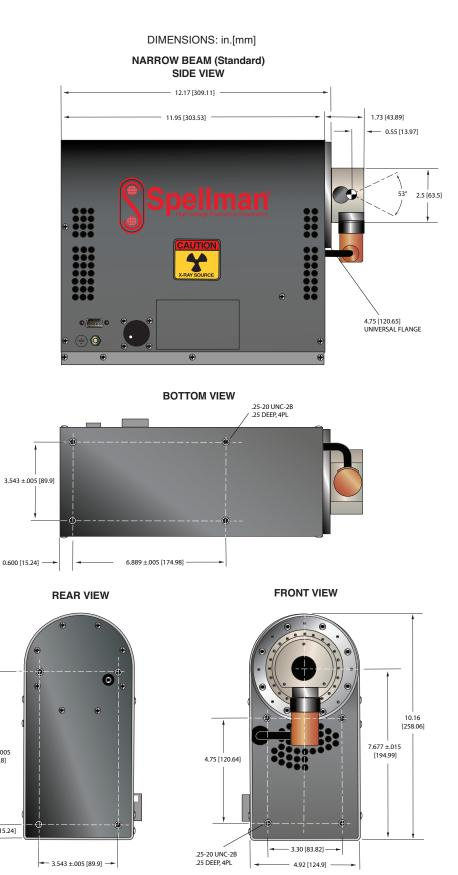
www.spellmanhv.com

128149-001 REV. B

PAGE 2 OF 5

Spellman High Voltage is an ISO 9001 and ISO 14001 registered company Copyright © 2020 Spellman High Voltage Electronics Corp.





8.89 ±.005 [225.8]

0.600 [15.24]

Corporate Headquarters Hauppauge, New York USA +1-631-630-3000 FAX: +1-631-435-1620 e-mail: sales@spellmanhv.com

 WWW.Spellmanhv.com
 128149-001
 REV. B

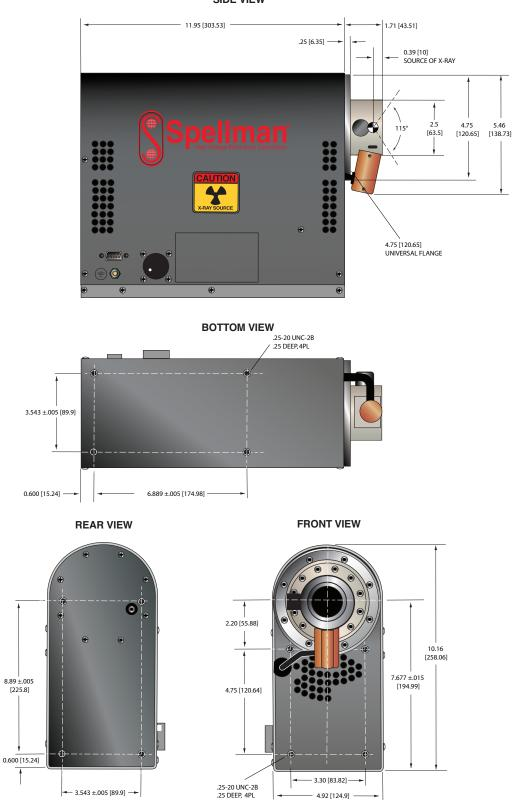
 Spellman High Voltage is an ISO 9001 and ISO 14001
 registered company

 Copyright © 2020 Spellman High Voltage Electronics Corp.

PAGE 4 OF 5

DIMENSIONS: in.[mm]

WIDE BEAM (WB Option) SIDE VIEW





8.89 ±.005

[225.8]

Corporate Headquarters Hauppauge, New York USA +1-631-630-3000 FAX: +1-631-435-1620 e-mail: sales@spellmanhv.com

← 3.543 ±.005 [89.9] →


www.spellmanhv.com 128149-001 REV. B Spellman High Voltage is an ISO 9001 and ISO 14001 registered company Copyright © 2020 Spellman High Voltage Electronics Corp.

4.92 [124.9] —



SPELLMAN HIGH VOLTAGE ELECTRONICS CORPORATION

PAGE 5 OF 5





Corporate Headquarters Hauppauge, New York USA +1-631-630-3000 FAX: +1-631-435-1620 e-mail: sales@spellmanhv.com

 WWW.Spellmanhv.com
 128149-001
 REV. B

 Spellman High Voltage is an ISO 9001 and ISO 14001
 registered company

 Copyright © 2020 Spellman High Voltage Electronics Corp.